

Facts and Figures

June 2023

Student Population (2022-23)

Student Population (headcount)	17,800	United Kingdom European Rest of the World	1,	321 842 637	47% 10% 43%
Students by Bru % split by fee statu	Inel College Is included on the right				
CBASS		7,150	46%	9%	46%
CEDPS		6,065	40%	9%	50%
CHMLS	4,58	35	57%	14%	28%

UK | EU | Rest of the World

Student Population by Brunel Department Split by Undergraduate, Postgraduate Taught & Doctoral Research

		UG	PGT	DR
CBASS	Brunel Business School	1,345	1,539	88
	Brunel Law School	677	379	37
	Department of Arts and Humanities	574	107	50
	Department of Economics and Finance	858	316	15
	Department of Education	188	241	71
	Department of Social and Political Sciences	454	183	28
CEDPS	Brunel Design School	401	209	28
	Department of Chemical Engineering	73		15
	Department of Civil and Environmental Engineering	276	239	25
	Department of Computer Science	1,125	303	48
	Department of Electronic and Electrical Engineering	621	181	76
	Department of Mathematics	672	26	17
	Department of Mechanical and Aerospace Engineering	757	860	113
CHMLS	Brunel Medical School	104		
	Department of Health Sciences	463	1,015	22
	Department of Life Sciences	1,907	967	107

Countries Represented at Brunel (2022-23)

International students

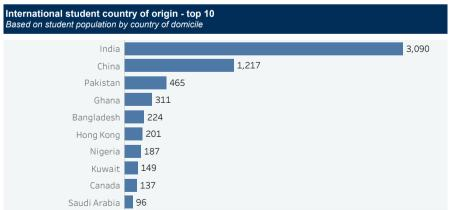
Countries represented by Brunel students

9,479

155

Countries represented by Brunel students Coloured and sized by student population hailing from each country (UK excluded for clarity)





Student Applications & New Entrants (2022-23)

Applications, offers & enrolments (new entrants) By degree type & fee status

		UG			PGT			DR	
	Apps	Offers	Enrols	Apps	Offers	Enrols	Apps	Offers	Enrols
Home/EU	15,300	11,377	2,259	2,943	1,369	720	181	77	57
Overseas	9,185	4,586	502	41,389	17,433	3,228	801	172	38
Unknown	806	12	19	213	3	0	15	0	0
Grand Total	25,291	15,975	2,760	44,545	18,805	3 <i>,</i> 948	997	249	95

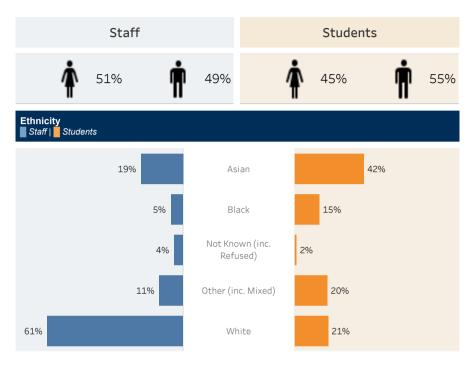
Application to enrolment funnel Includes the key % figures on the right for reference



Enrolments as a proportion of offers by Department

50.5%	206
29.7%	
28.1%	2,104
28.0%	1,540
23.3%	5,810
22.8%	2,259
22.3%	1,122
20.9%	1,467
18.3%	1,674
18.0%	4,976
15.6%	2,734
15.5%	1,604
13.4%	1,885
12.8%	4,830
12.2%	1,716
8.4%	166
	29.7% 28.1% 28.0% 23.3% 22.8% 22.8% 22.3% 20.9% 18.3% 18.0% 15.6% 15.5% 13.4% 12.8% 12.2%

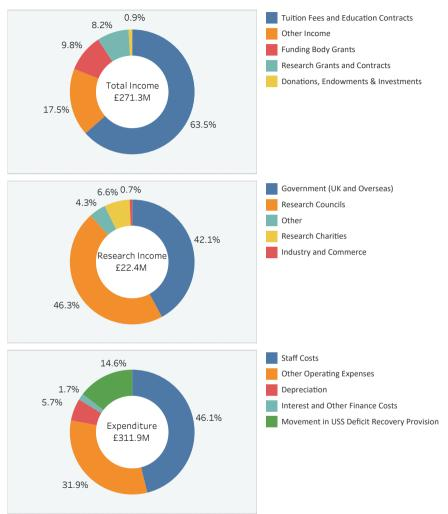
Population Characteristics



Staff type (FTE)			
	Academic (Teaching, Resea	rch)	Professional Services
Total FTE	1,046		1,203
Mix of total FTE	47%		53%
Headcount	1,435		1,471
Staff full-time / pa FTE - academic staf		Staff full-time / pa FTE - professional s	

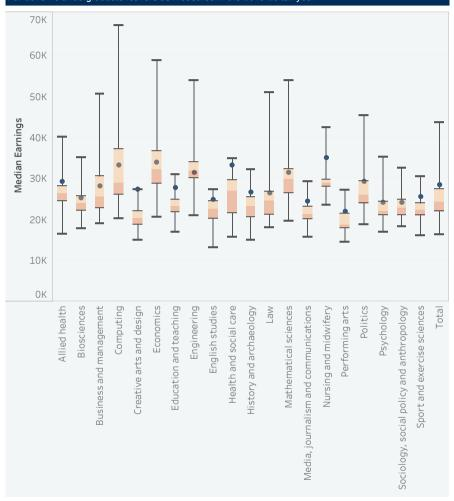
Financial Position 2021-22

(year ending 31 July 2022)



Undergraduate Salary Outcomes

LEO data - earnings 3 years after graduation For 2015-16 undergraduate leavers as measured in the 2019-20 tax year



Note: The data above shows salaries 3 years after graduation for UK-domiciled undergraduate leavers, as collected by HMRC and published by the Department for Education in the Longitudinal Educational Outcomes (LEO) dataset. The graph shows median earnings for Brunel graduates (blue dot) at this point, overlaid on box plots showing the distribution of median earnings for other universities.

About This Data

Produced by Strategic Planning | email: planning@brunel.ac.uk

Student population

Population figures are based on headcount as at 1st Feb 2023. Excludes non-award-bearing courses and staff-only programmes.
Applications, Offers & Enrols data taken as at 1st Feb 2023 (excludes BPC, Online, TNE and Distance Learners)
Further internal only information is available at: <u>https://intra.brunel.ac.uk/s/planning/helix/Pages/Data.aspx</u>

Staff population

- Staff numbers reflect full-time equivalent (FTE) as at 13th March 2023.

- Staff characteristics data as per the EO and HR Annual Report 2021/2

https://www.brunel.ac.uk/about/administration/equality-and-diversity/equality-data

Financial data

- As per the University financial statements for year ending July 2022. https://www.brunel.ac.uk/about/information/financial-statements

Brunel University London Kingston Lane Uxbridge Middlesex UB8 3PH United Kingdom

www.brunel.ac.uk

Brunel University London

Tel: +44 (0)1895 274000