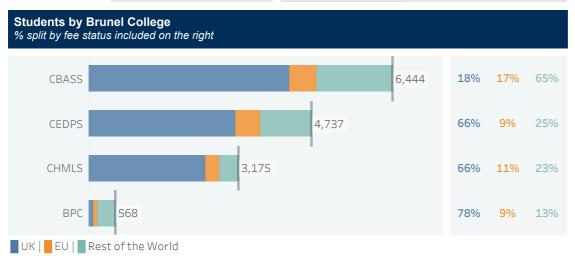


Facts and Figures

April 2020

Student Population (2019-20)

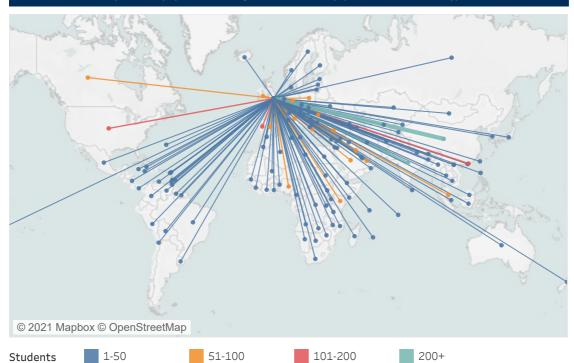


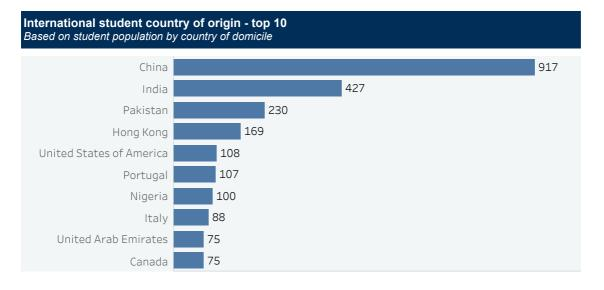
Student Population by Brunel Department Split by Undergraduate, Postgraduate Taught & Doctoral Research IJG PGT DR **CBASS** 1,335 Brunel Business School Brunel Law School Department of Arts and Humanities Department of Economics and Finance Department of Education Department of Social and Political Sciences **CEDPS** Brunel Design School Department of Chemical Engineering Department of Civil and Environmental Engineering Department of Computer Science Department of Electronic and Electrical Engineering Department of Mathematics Department of Mechanical and Aerospace Engineering **CHMLS** Department of Health Sciences Department of Life Sciences 2,036 BPC Brunel Pathway College

Countries Represented at Brunel (2019-20)

International students
Countries represented by Brunel students
4,950
147

Countries represented by Brunel students
Coloured and sized by student population hailing from each country (UK excluded for clarity)





Student Applications & New Entrants (2019-20)

Applications, offers & enrolments (new entrants) *By degree type & fee status*

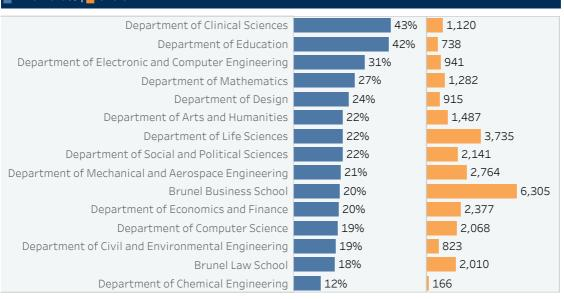
		UG			PGT			DR	
Fee Status	Apps	Offers	Enrols	Apps	Offers	Enrols	Apps	Offers	Enrols
Home/EU	18,367	14,157	3,242	3,153	1,835	1,092	318	153	109
Overseas	4,805	3,201	704	11,241	8,798	1,324	862	237	56
Not confirmed	1,097	378	0	270	113	0	7	0	0
Grand Total	24,269	17,736	3,946	14,664	10,746	2,416	1,187	390	165

Application to enrolment funnel Includes the key % figures on the right for reference

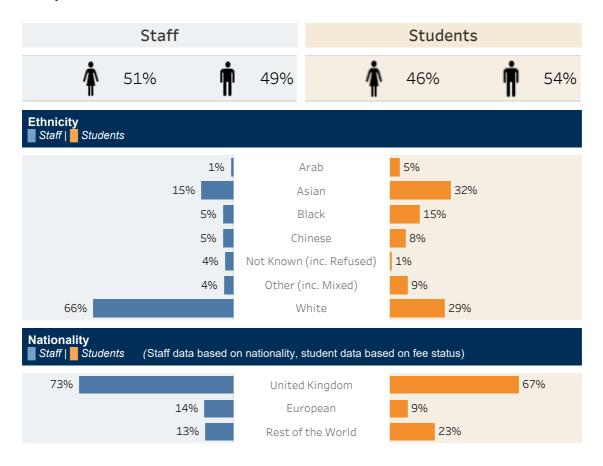


	UG	PGT	DR
Offers as % of Applications	73%	73%	33%
Enrolments as % of Offers	22%	22%	42%

Enrolments as a proportion of offers by Department Enrolment % | Offers



Population Characteristics



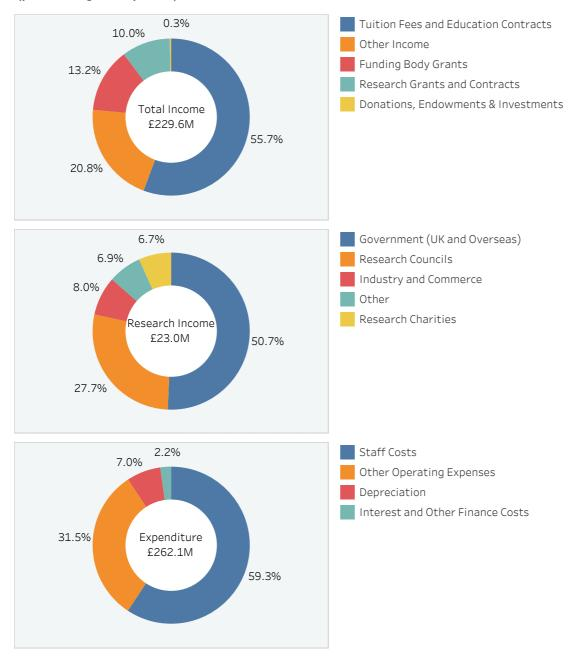
Staff type (FTE)

	Academic (Teaching, Research)	Professional Services
Total FTE	971	1,166
Mix of total FTE	45%	55%
Headcount	1,263	1,421



Financial Position 2018-19

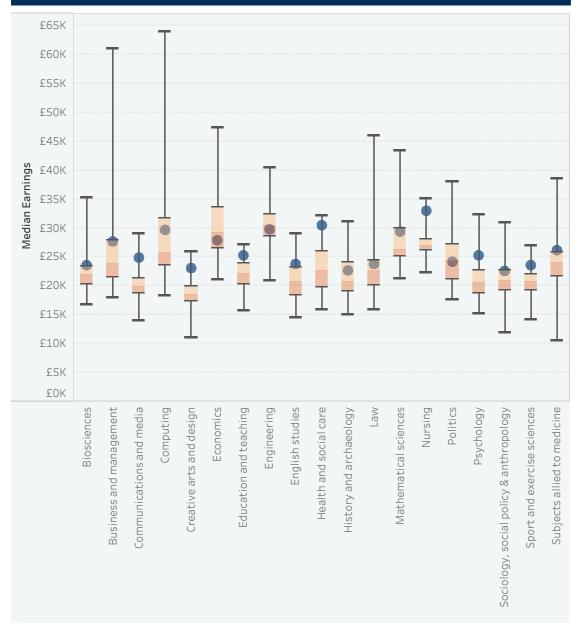
(year ending 31 July 2019)



Note: In common with most UK universities, financial results for 2018-19 were heavily impacted by the latest Universities Superannuation Scheme (USS) pension revaluation. The net effect, along with an adjustment to the London Pension Authority (LPFA) pension scheme, has been to add a further £36.0m to net expenditure. The University generated a surplus before the USS and LPFA adjustments of £3.6 million for the 2018/19 year. The level of cash (Cash and Short Term Investments) at the end of July 2019 was £55.8 million, up £3.0 million from the £52.8 million held at the end of July 2018.

Undergraduate Salary Outcomes

LEO data - earnings 3 years after graduationFor 2012-13 undergraduate leavers as measured in the 2016-17 tax year



Note: The data above shows salaries 3 years after graduation for UK-domiciled undergraduate leavers, as collected by HMRC and published by the Department for Education in the Longitudinal Educational Outcomes (LEO) dataset. The graph shows median earnings for Brunel graduates (blue dot) at this point, overlaid on box plots showing the distribution of median earnings for other universities.

About this Data

Produced by Strategic Planning | email: planning@brunel.ac.uk

Student population

- Population figures are based on headcount as at 1st December 2019. Excludes non-award-bearing courses and staff-only programmes.
- Applications data taken 1st February 2020.
- Further internal only information is available at

https://intra.brunel.ac.uk/s/planning/Pages/AnnualReports.aspx

Staff population

- Staff numbers reflect full-time equivalent (FTE) as at 1st February 2020. Staff characteristics data as per the HR and Equality & Diversity annual report 2018-19 (internal only - https://intra.brunel.ac.uk/s/hr/Pages/Equality-and-Diversity.aspx)

Financial data

- As per the University financial statements for year ending July 2019. https://www.brunel.ac.uk/about/information/financial-statements

Brunel University London Kingston Lane Uxbridge Middlesex UB8 3PH United Kingdom

www.brunel.ac.uk

Tel: +44 (0)1895 274000

