



Postgraduate Study Skills

Argumentative essay template Basic referencing Checklist Layout list

Recommended books and apps

Argumentative essay template

1. Title (NA%)

2. Introduction (20%):

Within this section you should include background information e.g. historical facts, definitions, key figures etc. (Descriptive evidence). The reader should have a general idea about the topic but not specifically what you are going to address within the main body. Remember you may want to include an 'epigraph' (An interesting quote/idea/concept to grasp the reader's attention).

Example: The history of the is quite far reaching (Example reference, date) According to XXXXX (Date) the definition of is

3. Thesis Statement (5%):

This is a very important section as it tells the reader specifically what the main focus of the paper/body will be. It is usually brief, around 1 paragraph, however may be longer depending on the size of the essay (Word count). In an argumentative paper/essay you must present an argument, however in a report you don't necessarily need to have an argument.

To get full marks your thesis statement must contain a clear position and reasons.

4. Main Body (60%):

This is where you include your main discussion and bulk of material. You must start by supporting your thesis with claims that are backed by reasons and evidence. You will then provide counterarguments (Devil's Advocates) using signposting language such as 'However', 'Although', 'Therefore', 'Contrary' etc.

5. Conclusion (15%):

This section is very similar to the introduction however it can now present an overview of what you covered in the main body. Think of a conclusion as dipping your introduction into the main body and discussing what does/does not stick. Remember you must refer back to your thesis when considering how you will write the conclusion. You may want to include a suggestion or prediction leaving the reader to contemplate your argument after they have finished reading it.

6. References (NA%):

This section is very important as you need to tell the reader where and in some cases when you received the evidence used in your paper. They must be arranged alphabetically and indented.

Example:

Journal Article from: Ebsco Host, JSTOR, SAGE, Google Scholar...etc

Surname, Initial. (Year of publication) 'Title of article', Title of Journal, Issue information, Page reference.

Shirazi, T. (2010) 'Successful teaching placements in secondary schools: achieving QTS practical handbooks', *European Journal of Teacher Education*, 33(3), pp. 323–326.

Textbook

Surname, Initial. (Year of publication) *Title.* Edition if not the 1st. Place of publication: publisher. Series and volume number if relevant.

Goddard, J. and Barrett, S. (2007) *The health needs of young people leaving care.* Norwich: University of East Anglia, School of Social Work and Psychosocial Studies.

Online News

Organisation (Year that the page was last updated) Title of web page. Available at: URL (Accessed: date).

National Health Service (2012) *Check your symptoms*. Available at: http://www.nhsdirect.nhs.uk/checksymptoms (Accessed: 17 October 2012).

If you need further help referencing you can use the following website: citethemrightonline.com

Basic referencing

citethemrightonline.com

Book:

Surname, Initial. (Year of publication) Title. Place of publication: publisher. Series and volume number if relevant.

Bell, J. (2014) Doing your research project. Maidenhead: Open University Press.

Journal:

Surname, Initial. (Year of publication) 'Title of article', Title of Journal, Issue information, Page reference.

Norrie, C., Hammond, J., D'Avray, L., Collington, V., and Fook, J. (2012) 'Doing it differently? A review of literature on teaching reflective practice across health and social care professions', *Reflective Practice*, 13(4), pp. 565-578.

Website with Authors:

Surname, Initial. (Year that the site was published/last updated) *Title of web page.* Available at: URL (Accessed: date). Burton, P. A. (2012) *Castles of Spain.* Available at: http://www.castleofspain.co.uk/ (Accessed: 14 October 2015).

Websites with Organisations as Authors:

Organisation (Year that the page was last updated) Title of web page. Available at: URL (Accessed: date).

National Health Service (2015) *Check your symptoms.* Available at: http://www.nhsdirect.nhs.uk/checksymptoms (Accessed: 17 October 2015).

Research Report:

Author or organisation (Year of publication) *Title of report.* Place of publication: publisher OR Available at: URL (Accessed: date).

Bradshaw, J., Middleton, S., Davis, A. and Williams, J. (2013) *A minimum income standard for Britain: what people think.* Available at: http://www.jrf.org.uk/sites/files/jrf/2226-income-poverty-standards.pdf (Accessed: 3 July 2015).

Checklist: NV4604


Have you correctly formatted?

	Size 12 font
	Double Spaced Lines
	Times New Roman (Font Style)
	Header with surname, ID and page number – Smith: SIMG1503 2
	Indented References
	Do you have a clear structure?
	Introduction
	Thesis Statement
	Body
	Conclusion
	References
Do yo	u have the minimum amount of references?
Do yo	u consider your references academic?
Do yo	u think your writing is clear and concise?
	Grammar
	Grammar Punctuation
Have y	Punctuation
	Punctuation Spelling
	Punctuation Spelling you understood/answered the question?
	Punctuation Spelling you understood/answered the question? bur references formatted correctly?
Are yo	Punctuation Spelling you understood/answered the question? bur references formatted correctly? Harvard
Are yo	Punctuation Spelling you understood/answered the question? our references formatted correctly? Harvard citethemrightonline.com
Are yo	Punctuation Spelling you understood/answered the question? our references formatted correctly? Harvard citethemrightonline.com

Layout list


	Title		
	Epigraph Introduction – 20%		
		Background Information	
		Definitions	
		History of Issue	
		Thesis Statement – 5%	
		This essay will argue	
	Bod	Body - 60%	
		Supportive Argument 1	
		Supportive Reference 1	
		Supportive ArgumentContinued	
		Supportive ArgumentContinued (Reference)	
		Devil's Advocate	
		Devil's Advocate Reference	
		Rebuttal Argument	
		Rebuttal Reference	
		Closing Supportive Argument	
		Closing Supportive Argument Reference	
Conclusion – 15%			
		Summary of Body/Arguments	
		So what?	
		Advantages/Disadvantages	
		Suggestion	

Recommended Books and Apps




Title: Critical Thinking Skills Author: Stella Cottrell

Very useful for improving your evaluative skill, essay writing and research.



Title: Eats, Shoots & Leaves Author: Lynne Truss

Famous book that helps improve your punctuation and writing style.



Title: My Grammar and I Author: Caroline Taggart and J. A. Wines

If any of you struggle with grammar, this is the book for you.



Title: How to Develop a Brilliant Memory Author: Dominic O'Brien

A must have book for exam preparation and notetaking.



LBC Radio

Great for a diverse range of political views, expert opinions and news.




Talk Radio

Great for a diverse range of political views, expert opinions and news.



Flipboard

Select what you are interested in and Flipboard will find news stories from a range of sources for you to read.



Title: Cite them Right Author: Richard Pears and Graham Shields

A must have book to help you with referencing.



Reuters TV and Reuters News

Great for objective and non-partisan news. Great objective news source for accurate and non-partisan information.



Amazon Audible

Title: The Great Courses – Plato, Socrates and the Dialogues

Great series of lectures that will help you with argumentation.